



Kids love Blo pen's® as they can easily create fantastic pictures with amazing airbrush effects! Read through these instructions to get the best from this set.

Preparation

Cover the working area with some newspaper or similar. Blopen's ® are not messy but the spray can drift beyond the stencils.

Take breaks between using the pens and avoid continuous blowing.

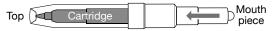
The caps are washable and interchangeable; they are completely safe for children to use, with non-toxic ink.

Prepare the Stencils

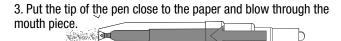
Remove the pieces from the stencils, get an adult to help. Use a pen or pencil tip to push the smallest pieces out first, any pieces that are stuck gently twist and pull out to avoid tearing.

How to use Blopens®

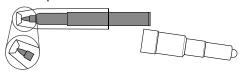
1. Blo pens[®] come with the cartridge in the storage position



2. Remove the mouth piece & cartridge, turn the cartridge around and insert as shown ensuring the tip is pushed fully into the end. replace the mouth piece.



4. IMPORTANT. To store repeat step 2 turning the cartridge back around to prevent drying out.





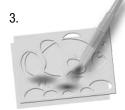




Lay stencil onto paper.



Choose & spray first colour.



Choose & spray other colours. Remove stencil & add detail.



Blow in lines and circles as well as blowing harder and softer for different effects!

Use Blo pens to create unique pictures, you can use them as regular felt tips to draw shapes then spray to quickly fill in colour and create great airbrush effects!

For picture ideas and to see other Blopens® sets go to www.blopens.co.uk

WARNING! Not suitable for children under 36 months. Choking hazard - small parts. Adult supervision recommended. Pens may stain therefore protect clothing and the working surface. Blopen's® is a registered trademark of JAKKS Pacific, Inc. and is used with permission. © 2014 JAKKS Pacific, Inc. All Rights Reserved. Licensed by JAKKS Pacific, Inc. John Adams are constantly endeavouring to improve quality standards and therefore colours, sizes and contents may sometimes vary from those shown. Made in China. Packaging and leaflets are printed on recycled paper wherever possible.

© 2014 John Adams Leisure Ltd. Please retain information for future reference.